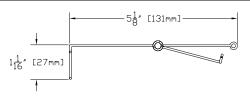


Using the Articulating Steel Hanger

- 1. Insert the microphone head into the large hoop of the hanger.
- 2. Line up the microphone head screw hole and insert security screw.
- **3.** Run the provided cable through the hanging hoop (small hoop).
- Wrap the cable around the underside of the pivot joint.
- Adjust microphone angle and tighten thumb screw.



Two-Year Limited Warranty

CAD Audio warrants that this product will be free of defects in material and workmanship for a period of two years from the date of purchase. In the unlikely event that a defect occurs CAD Audio will, at its option, either repair or replace with a new unit of equal or greater value. Retain proof of purchase to validate the purchase date and return it with any warranty claim.

This warranty excludes exterior finish or appearance, damage from abuse, misuse of the product, use contrary to CAD Audio's instructions or unauthorized repair. All implied warranties, merchantability, or fitness for a particular purpose is hereby disclaimed and CAD Audio hereby disclaims liability for incidental, special or consequential damages resulting from the use or unavailability of this product.

This warranty gives you specific legal rights and you may have other rights that vary from state to state. Some states do not allow the exclusion or limitation of incidental or consequential damages or limitations on how long an implied warranty lasts, so the above exclusions and limitations may not apply to you.

Note: No other warranty, written or oral is authorized by CAD Audio.

For warranty issues visit cadaudio.com and select the support tab



©2010 CAD Audio Part No. 46873-92-01 July2010



CAD Audio www.cadaudio.com

1600VP/1700VP/1800VP

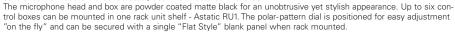
Continuously-variable Pattern Condenser Microphone System with Remote Polar Control

Description

The 1600VP / 1700VP / 1800VP is a continuously-variable pattern condenser microphone system with remote polar control (patent pending). The variable polar pattern with remote control allows the user to precisely adjust the shape of the pick-up pattern for best performance from a remote location. Utilizing a two-conductor shielded cable (maximum length 2,000 feet) between the microphone head and the pattern-control box (VPC-1), the user can adjust the polar pattern in real time without changing capsules, microphone positions, or inducing noise in the audio chain.

Special attention has been given to the frequency response and sensitivity of the microphone system while utilizing the variable-pattern control to precisely alter the shape of the pick-up pattern. The large-diameter, low-noise elements produce a frequency response of 40Hz to 20KHz with a selectable, recessed 80Hz, 12dB/octave high-pass filter that removes unwanted low-frequency energy when engaged. The filter control is conveniently located on the control box.

The microphone head is made of commercial grade aluminum, the control box is made of hardened steel, both manufactured in the USA.



The 1600VP / 1700VP / 1800VP is designed to resist interference from devices such as cell phones, two-way communication devices and lighting apparatus. Utilizing our RF Resistant Architecture, the 1600VP / 1700VP / 1800VP meets the stringent RF standards set by the European Union (see the specification section for more information).

The system comes complete with microphone head, VPC-1 control box, 30' (9.1m) of two-conductor shielded cable terminated with a TA3F-type connector and 3-pin XLRM-type connector. Also included with the microphone system is a 3-pin XLRF-type connector on a stainless steel duplex wall plate. Choose the appropriate model number for your specific application:

Choose the 1600VP when a suspended system is required. System includes a counter poise string, exclusive articulating steel hanger, anti-twist thread and rods, 30' of cable, and XLRF-type wall plate.

Choose the 1700VP when a floor stand version is needed. System includes the MB-1; a feather light 56" boom and exclusive Clutch Rotation System, this boom can be mounted on any standard microphone tripod or base stand.

Choose the 1800VP when a podium version is required. System includes the MB-18; an 18" miniature dual-flex gooseneck with TA3F-type and XLRM-type connectors.







1 of 4

VARIABLE PATTERN

Architecture

1700VP

1800VF



4 of 4

1600VP/1700VP/1800VP

Continuously-variable Pattern Condenser Microphone System with Remote Polar Control

Specifications[†]

•	
Operating Princip	oleCondenser
Polar Pattern	Continuously-variable
Frequency Respo	nse40Hz - 20KHz
Sensitivity	29dBV (35mV) @ 1Pa
	135 ohms
	22dBA
Maximum SPL	110dB, 1% THD, 1KHz
Power Requireme	entsP12, P24, P48, 4mA
Connector	3-pin XLRM-type
Polarity	Positive pressure on diaphragm
-	corresponds to positive voltage on pin 2
	relative to pin 3 at XLRM-type connector.
Finish	Matte-black
Dimensions	(See drawing)

Dimensions	(See drawing)
Net Weight Mic Head [Mass]	1.1oz [0.03Kg]
Net Weight Control Box [Mass]	12oz [0.34Kg]
Packaged Weight 1600VP [Mass]	1lb 14oz [0.85Kg]
Packaged Weight 1700VP	
(2 hovee) [Mace] 1 h 1/07 [0	05 Kal 8, 416 [1 00 Kal

Packaged Weight 1800VP (2 boxes) [Mass] .1lb 14oz [0.85Kg] & 7.2oz [0.20Kg]

.Meets or exceeds EN55103-2, E1, E2, E3 and E4

RoHS Compliant 'Specifications subject to change without notice

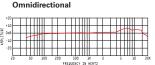
Included Accessories


RF Immunity

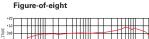
1600VP	40-347, 40-354,
	Articulating Steel Hanger
1700VP	MB-1, 40-347, 40-354,
	Articulating Steel Hanger
1800VP	MB-18, 40-347, 40-354,
	Articulating Steel Hanger

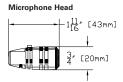
.RU-1 **Optional Accessories**











Architects' and Engineers' Specification

The microphone will be a condenser type designed to be suspended, mounted on a boom (Astatic MB-1) or podium gooseneck (Astatic MB-18). The microphone will have a continuously variable NB-19; her indisplicible will have a continuously available plane pattern controllable from the remote-control box connected by a two conductors shelded cable. The sensitivity of the microphone will be 29dBV (35mV) @ 1Pa. The frequency response will be 40Hz - 20KHz. The impedance of the microphone will be 136 here. The self noise will be 22dBA. The maximum SPL will be 110dB. The microphone will include a selectable 80Hz. 12dB/octave high-pass filter controllable on the remote control box for increased intelligibility.

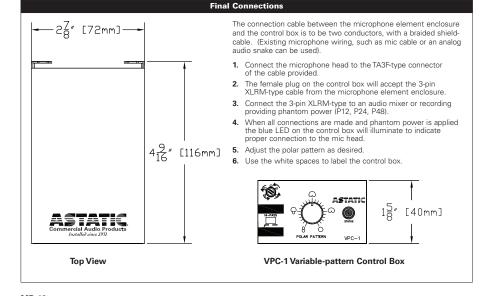
The microphone will have a TB3M-type connector on the rear of the microphone element enclosure. The control box will have 3-pin XLRF-type input and 3-pin XLRM-type signal output. The microphone will operate on P12, P24 or P48 standard phantom power consuming 4mA. The microphone element and electronics will be enclosed in radio frequency resistant housings meeting or exceeding EN55103-2.

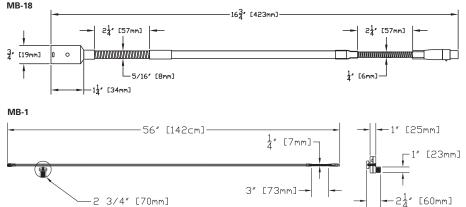
The microphone element enclosure will be matte black and measure 1-11/16" [43mm] long, 3/4" [20mm] in diameter. The net weight [mass] will be 1.1oz [0.03Kg] not including the cable. The

nicrophone remote polar pattern control enclosure will be 4-9/16" [116mm] long, 2-7/8" [72mm] wide and 1-5/8" [40mm] high. The net weight [mass] will be 12oz [0.34Kg] not including the cable. The packaged weight [mass] will be 1lb 14oz [0.85Kg]. The Astatic model 1600VP is specified.

The 1700VP is specified with the above equipment with the addition of the MB-1. The MB-1 is a low gloss, 56" [142cm] carbon-fiber pole designed to attach to a 5/8" x 27 threaded microphone stand. The pole is terminated with a 3" [73mm] flex-gooesneck with a diameter of 1/4" [7mm] and TA3F-type connector. The opposite end has a TB3M-type connector. Length and angle is easily adjusted with a tension screw where the pole meets the microphone stand. Packaged is 2lbs [0.9 kg] and is 57" [1.5m] long.

The 1800VP is specified with everything in the 1600VP with the addition of the MB-18. The MB-18 is a matte black, 16-3/4* [42.3cm] dual-flex gooseneck. Total length of 18" [45.7cm] is reached when the microphone head is connected. The gooseneck is terminated with a TA3F-type connector and XLRM-type





CAD Audio www.cadaudio.com



2 of 4 3 of 4